John Doe

2017 Date of reading: Your Soul Profile......1 How this Soul is Known and Loved in Akashic Records9 Quotient of Light and Quotient of Darkness10 Spiritual Guides in the Inner Circle10 The Spiritual Cord......11 Own negative thoughts and emotions14 Damage / tears in the Golden Web15 Negative etheric implants17 The Theme (Lesson) of the Incarnation at present19

Note: I am using pronouns 'you' and sometimes 'he' - when channeling comes from your spiritual guide team.

Your Soul Profile

Your Soul Profile describes the qualities of the Soul, the gifts, and talents that the Soul has chosen to bring with it into this lifetime.

Your Soul Type

• Positive Soul, one soul in the body.

This is the way it is supposed to be.

Rays of the Soul

About the 9 Rays of the Soul

This system is based on the esoteric doctrine of 7 Rays of the Soul. After many years of pondering over this system, I had to modify it to adapt to my logical understanding. So, I formulated my own system of reference – the 9 Rays of the Soul.

The Rays are the energies that emanate from the Creator and sweep through the Universe in nine great 'vertical' streams (i.e. over all planes of existence). The Rays are like the rainbow colors emanating from the prism when it is subjected to the rays of the Sun. But the prism is one.

These nine types of energy produce the nine types of Souls. One can say, a Soul is born through a certain 'energy centre' of the Creator.

The Ray of the Soul remains constant from incarnation to incarnation.

The Soul decides on the Rays of its vehicles (mental, emotional and physical body) for each incarnation.

The Ray of the Mental Body determines the quality of thought. The Ray of the Emotional Body defines the types of the emotional response.

A personality is a combination of Rays.

There are no 'good' Rays and 'bad' Rays. The long-term agenda of the Soul is the mastery of the qualities of all the Rays in their highest manifestation.

An Overview of the Rays

- Ray 1 A Founder. Leadership, entrepreneurship, will power.
- Ray 2 Divine Love-Wisdom. Shadow leaders. Adapt ideas to the immediate needs of the people.
- Ray 3 Divine Knowledge and Understanding. An abstract mind. Truth is very important to them.

- Ray 4 The concrete mind. Ray 4 people are capable of translating abstract ideas into concrete knowledge through written or verbal expression.
- Ray 5 Human Love. Harmony in human relationship. Sensitivity. Giving nature.
- Ray 6 Stabilization, Discipline and Order. They have the ability to manifest unity in diversity, to build order in the apparent chaos.
- Ray 7 Creation on the physical plane of existence. Skills to create something. Application of technology.
- Ray 8 Instinctive Love, Basic Care. They are nurturing and supporting. They love to be there for others.
- Ray 9 Stable, grounding, practical. They love nature, animals and the Earth.

Ray 5 – "The Heart Centre" – the Human Love is...

The Ray of your Soul -

Expression of the qualities of the Ray in the personality – 56%.

https://pranahealing.net

Expression of the qualities of the Ray in the emotional body of the personality – 53%.

Your Soul makeup and your emotional body have these qualities:

Harmony in human relationships. Loving-kindness, sensitivity towards other people. Healing. The ability to harmonise conflicting influences.



Possible imbalances / weaknesses

https://pranahealing.net

The Ray of your Mental Body

Your mental makeup has these qualities:

Ray 3 – (the Ajna Centre) – Scientific Ray. Divine truth, knowledge and understanding

Expression of the qualities of the Ray in the mind of the personality – 66%.

This is the Ray of Intelligence.

Abstract Mind - task management, strategic planning. Their power is their thought.

They like visual arts (e.g. cinema, photography, etc.) as a way to express what they perceive. They prefer to express themselves visually and not verbally.

https://pranahealing.net

Gifts of the Ray

Abstract thinking (task management, strategic planning).

Natural leaders. They show people new opportunities and better ways of doing things.

Possible problems

Virtues




Possible weaknesses and vices

Professions

- https://pranahealing.net Managing Director, senior executives. ٠
- Scientists, first-class engineers.
- Prominent surgeons.
- Natural sciences, including medicine.

Your overall personality type in this incarnation

You have excellent analytical abilities, imagination, the power of observation, and natural sensitivity.



A Soul Group of Origination

A Soul Group of Origination refers to the place that your Soul chose for its very first incarnation, it's like the birthplace of your Soul.

Your Soul Origination

• Mintakan





Soul's 'gender'

Actually, the Soul does not have a gender. However, if the Soul incarnated many incarnations as a female, it starts thinking about itself as a female, and vice versa.

Androgynous

The Soul exhibits the qualities that belong both to male and female. The soul has achieved a balance of the gender energies.

It draws on strength of both types of energies – Divine Masculine and Divine Feminine.

Such people understand the other gender better and are able to find a compromise, if needed.

Number of incarnations on Earth (approx.)

(Gradation: Very few, few, medium, many, a lot.)

• Many

How this Soul is Known and Loved in Akashic Records

(This is a channelling from your guides)

https://pranaboa.ind.not
https://planaheal.no.net
https://prananeal.nd.net

Spiritual Resources of the Soul and Blockages

Level of consciousness

(Level 3 -"I am the body"; 4 -"I am the mind; level, 5 -"I am the soul")

• 4.6

(The average for people who come for Akashic Records reading is 4.4.)

Quotient of Light and Quotient of Darkness

The Quotient of Light indicates how much Light the Soul has in it. Correspondingly, the Quotient of Darkness indicates the percentage of darkness the Soul has.

(My guides told me that these are two different scales and that is why they do not sum up to 100%.)

· _____

Spiritual Guides in the Inner Circle

We each have a team of Spiritual Guides assigned to us specifically to assist us during our physical incarnation.



• Spiritual guides - 6 (Average – 4-6)

Negative Guides

• Negative guides - Nil.

If case negative guides are present, you need to ask that these negative guides be released in the clearing and new positive guides reassigned in their place.

Soul fragmentation

Soul fragmentation can happen due to extreme physical or psychological trauma

- Own fragments lost 4%.
- Fragments of other souls trapped in your system 6%.

```
(Average – 5% / 5%)
```

The Spiritual Cord

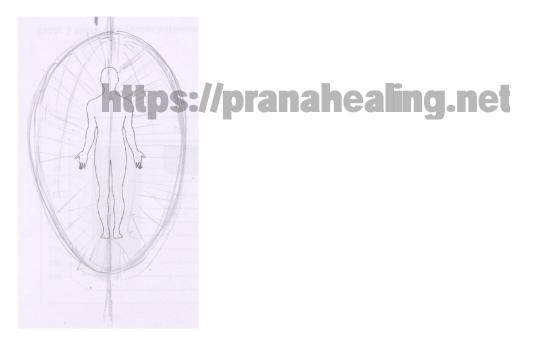


Figure 1 - The spiritual cord, the central channel (that runs through the body) and the earth cord

The incarnated soul is connected to the Higher Self and to the Source through a spiritual cord.

The Spiritual Cord (connection to the Higher Self)

• Damaged

The damage is from one of the past lives.

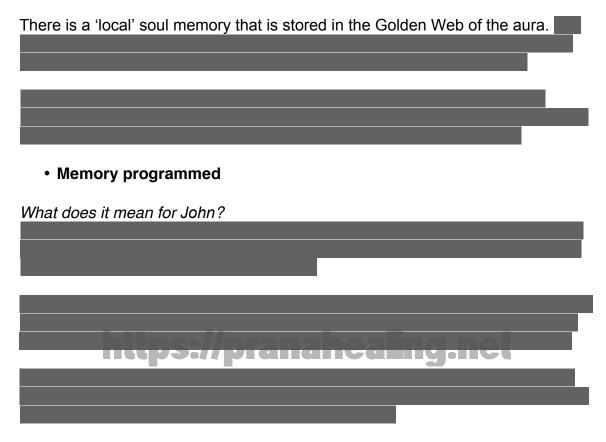
ow does this influence now? Tanaheaing.net
--

Intuitive Guidance

Here we look at the openness of the channel of communication between the incarnated soul (the personality) and the Higher Self.

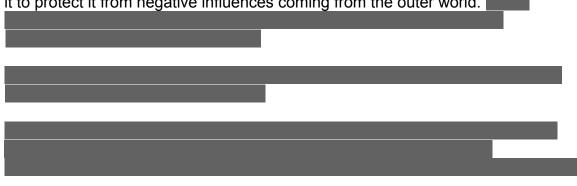
- Connection with the Higher Soul –
- You receive intuitive guidance mostly subconsciously (vs. consciously).

Soul Memory status



Divine Protection

A Soul has a capability of having spheres of protective Divine energy surrounding it to protect it from negative influences coming from the outer world.



Degree of Divine Protection (we measure them in %):

At present – / at birth –

Blocks and Restrictions of the Incarnated Soul

Blocks and restrictions limit the flow of energy to us from the Divine Source.

Please Note: All blocks and restrictions listed below will be cleared for you at the Soul level after I receive a confirmation from you that this reading resonates with you. os://pranahealing.net Justified karma • Justified karma – 26% • Unjustified karma – 35%

Own negative thoughts and emotions

At present:

- Negative thoughts %, mostly towards world at large.
- Negative emotions %, mostly towards self.

Damage / tears in the Golden Web



Figure 2 – The human aura and the protective web



Figure 3 - An example of damages, negative energies, artefacts and attachments within the energy system

The Golden Web is the protective layer of the aura. Our negative choices can damage our Golden Web and create energy loss. Tears in the Golden Web also open our field to negative influences.

• 16 (Average - 8)

Few important tears are listed below.

Field	
The right leg area	Leakage of energy, weakening of the
	leg.

Non-material entities

Non-material entities are non-human beings that exist in the inner worlds. They do not have a physical body. There are many types, classes and species of entities; the most harmful ones are low-vibratory or negative entities. They intensify the existing negative character traits of their host, create physical diseases and drain energy.

• (Average - 8)

Human Spirits

These are "dead" people that are stuck between the planes of existence for various reasons. Most often they are harmless, but some can be angry, depressed, or seeking something. They have known human vices. They drain energy, and may affect the person psychologically and physically.

• (Average - 8)

Negative Cords



Figure 4 – A representation of negative energy cords attached to the energy body

Cords are common phenomena. The energy cords connect us to other people, beings, objects or events in our life. In this Soul Profile reading, we are only interested in detecting negative cords. All negative cords and attachments must be cleared because they drain out energy, contaminate our energy body, create vulnerability in the auric field, and allow us to be psychologically manipulated.



Negative etheric implants




Figure 5 – A representation of negative etheric implants and a false grid

Implants are etheric devices

• 2 (Average - 5)

Implants 1 and 2 - above

Possible sources of contamination

• Work and a magic influence from the past.

Open portals to negative dimensions

https://pranahealing.net

False Grids

• 1 grid.

This grid is	
	urified itself from the 'seals of darkness', however

a part of the grid still remains.

How does this affect John now?



Curses, black magic, evil eye, etc.

• A magic influence.

It seems that there was

Redundant contracts, promises, etc.

1. An oath of monkhood

How does this influence him in this life?

Difficulty in earni	ng money.	anahea	ling.net
The Theme	(Lesson) of t	the Incarnal	ion at present

What is the present theme of the incarnation?



Changes recommended in:

• Area of finances.

Clearing and follow-up

John,



Sincerely yours, Yulia Pal http://pranahealing.net yulia@pranahealing.net

https://pranahealing.net